# **Vinda International Holdings Limited**



(Incorporated in the Cayman Islands with limited liability)

(Stock code: 3331)

#### 2017Q3 Results Investor Presentation





## **Financial Highlights**

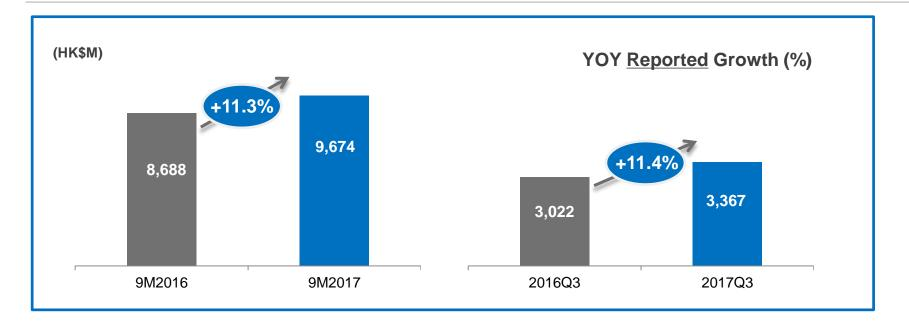


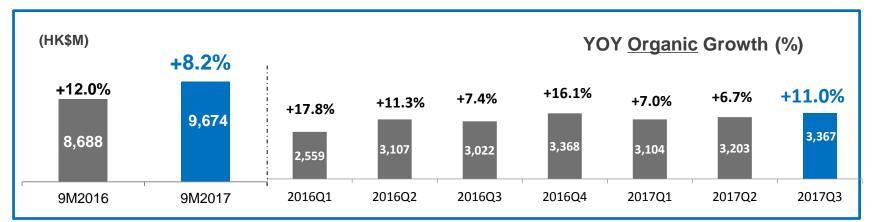
(HK\$M)	9M2017	9M2016	YOY	3Q2017	3Q2016	YOY
Revenue	9,674	8,688	+11.3%	3,367	3,022	+11.4%
Organic growth	8.2%	12.0%		11.0%	7.4%	
Gross profit	2,935	2,726	+7.7%	1,009	954	+5.8%
Gross margin	30.3%	31.4%	-1.1pps	30.0%	31.6%	-1.6pps
Operating profit	759	746	+1.8%	250	231	+8.2%
Operating margin	7.8%	8.6%	-0.8pps	7.4%	7.7%	-0.3pps
EBITDA	1,353	1,239	+9.2%	460	409	+12.5%
EBITDA margin	14.0%	14.3%	-0.3pps	13.7%	13.5%	+0.2pps

(HK\$M)	9M2017	9M2016	3Q2017	3Q2016
Total foreign exchange gain/ (loss)	(17)	(18)	5	(4)

#### Revenue

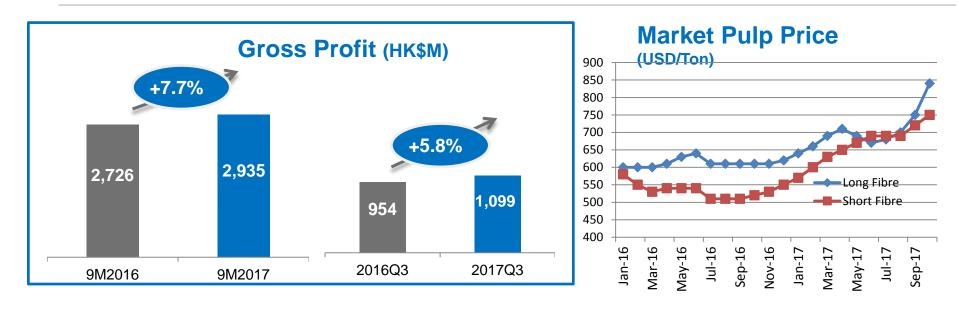


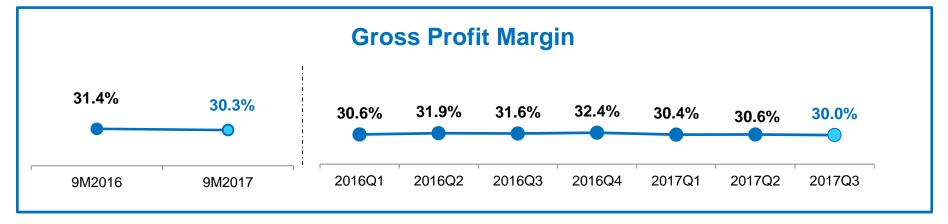




### **Gross Profit**

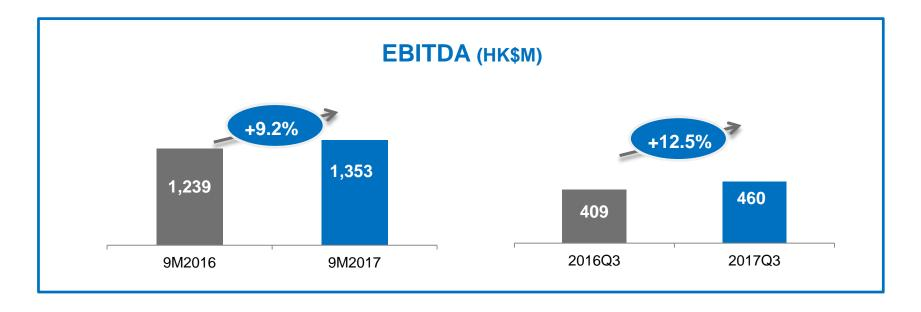


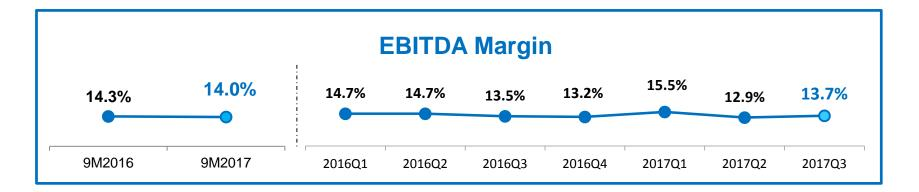






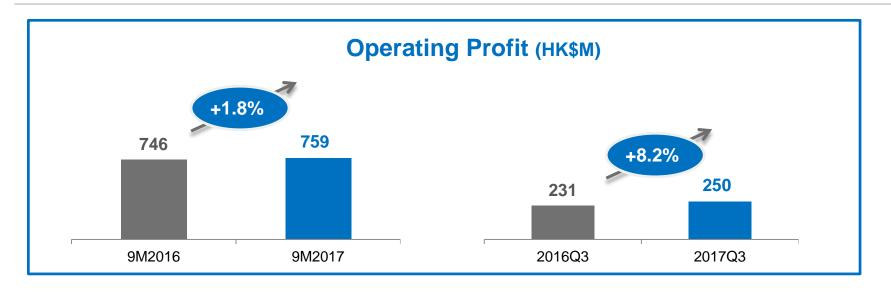


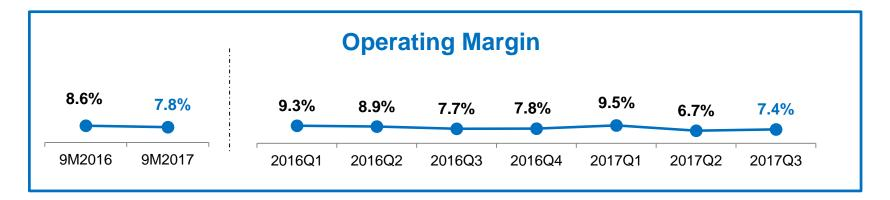




## **Operating Profit**

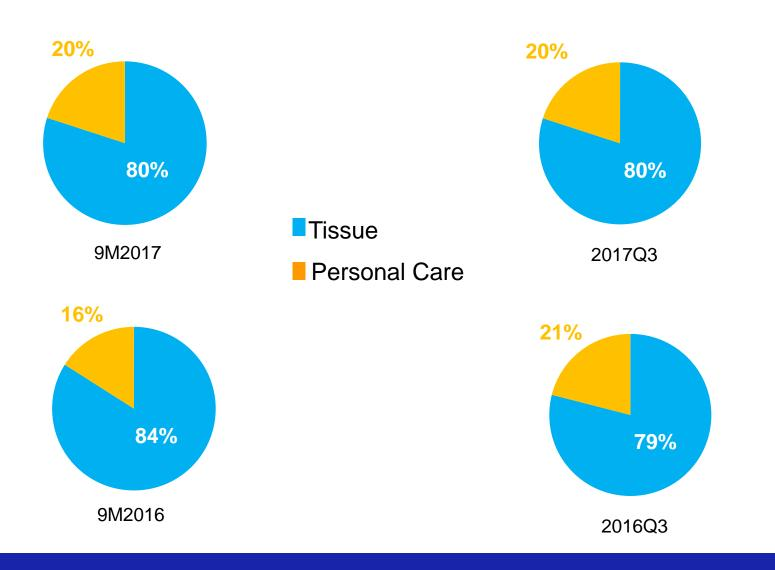






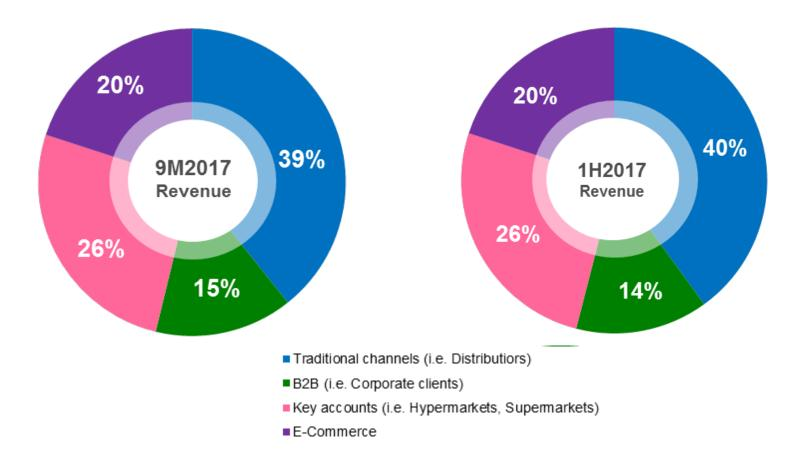
#### **Revenue by Business Segment**





### **Revenue by Channel**



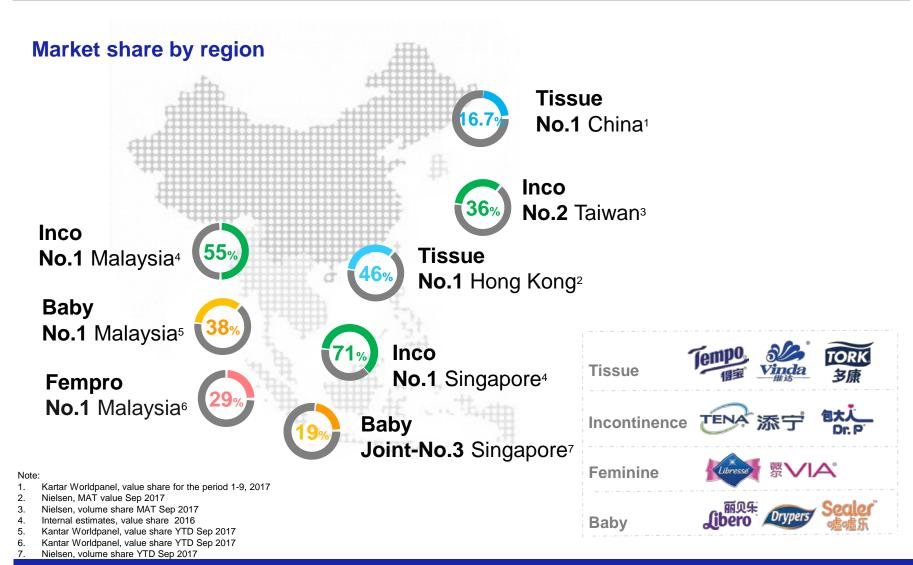




# Appendix

### **Leading Market Positions**





### **Disclaimer**



Information contained in our presentation is intended solely for your personal reference and is strictly confidential. Such information is subject to change without notice, its accuracy is not guaranteed and it may not contain all material information concerning the company and/or its business. We make no representation or warranty, express or implied, regarding, and assumes no responsibility or liability for, the fairness, accuracy, correctness or completeness of, or any errors or omissions in, any information or opinions contained herein.

In addition, the information contains projections and forward-looking statements that reflect the Company's current views with respect to future events and financial performance. These views are based on current assumptions which are subject to various risks and which may change over time. No assurance can be given that future events will occur, that projections will be achieved, or that the company's assumptions are correct. Actual results may differ materially from those projected. It is not the intention to provide, and you may not rely on this presentation as providing, a complete or comprehensive analysis of the Company's financial or trading position or prospects.

This presentation does not constitute an offer or invitation to purchase or subscribe for any shares and no part of it shall form the basis of or be relied upon in connection with any contract, commitment or investment decision in relation thereto.



# **Thank You**



